PCC Education Abroad 2025 First Steps:

Start Your Application



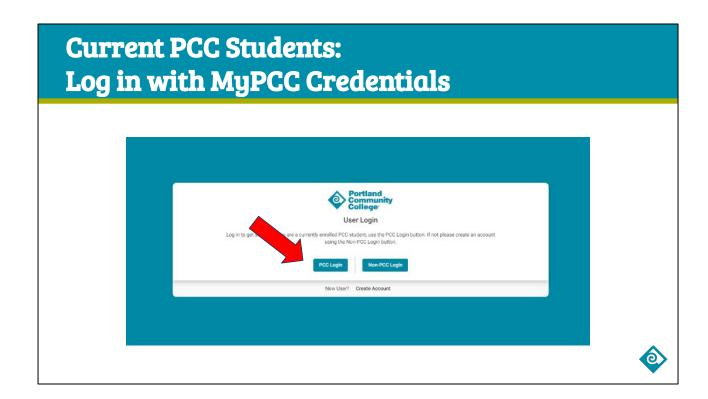


Have you narrowed down your program search and are ready to start an application? Here is an example program page for Croatia. Each program page includes an "Apply Now" button on the right side of the page. When you are ready to begin your application, click this button and follow the prompts.

Logging In or Greating an Account Portland Community College User Login Log in to get started: if you are a currently enrolege to believe. Poc Login New User? Creste Account

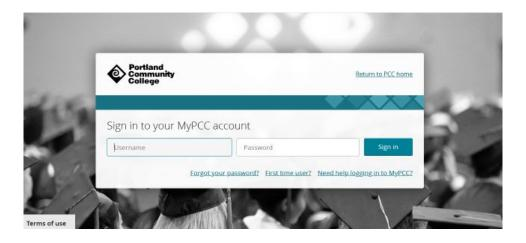


Your current PCC enrollment will dictate how you create an application for study abroad. We will walk you through your options in the next few pages. You are either currently enrolled in classes at PCC or not yet enrolled in classes at PCC.



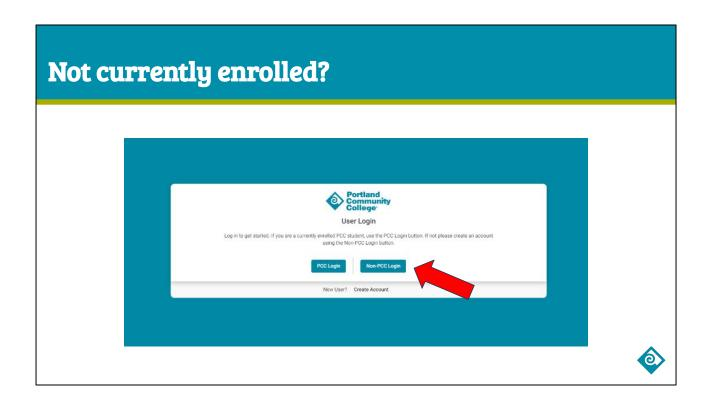
If you are currently enrolled in classes at PCC, use the PCC Login button.

Current PCC Students: Log in with MyPCC Credentials





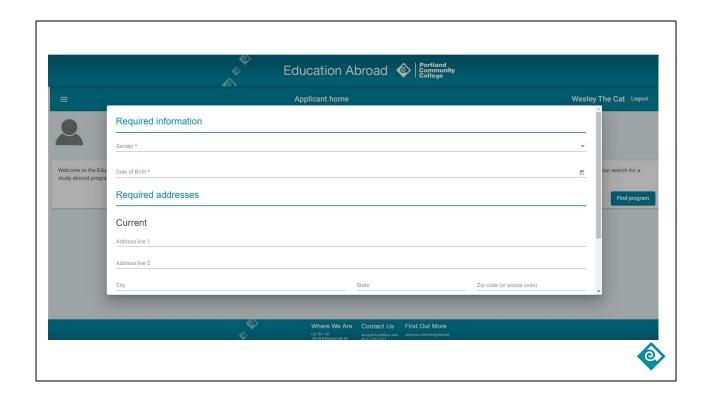
The PCC Login option will direct you to the MyPCC login page where you can use your PCC username and password to access the Education Abroad Portal.



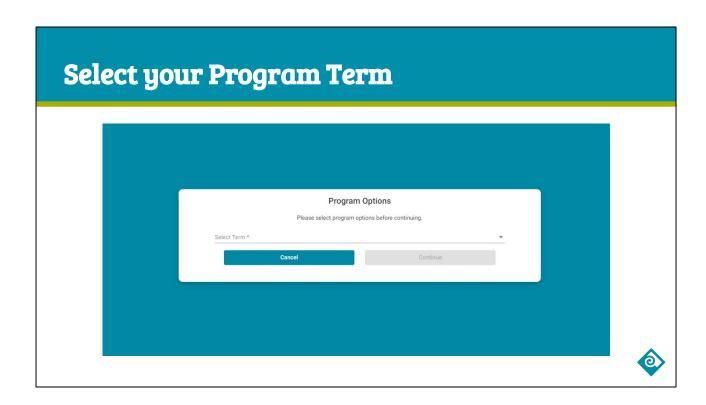
If you are not currently enrolled in classes at PCC, click the "Non-PCC Login" button on the right side. For the sake of the study abroad application you are considered a "new user" (even if you have previously taken classes at PCC). Click on the Create Account link at the bottom of the page to set up your account.

Not currently enrolled? | Portland Community Community | Community Community | User Login | Use

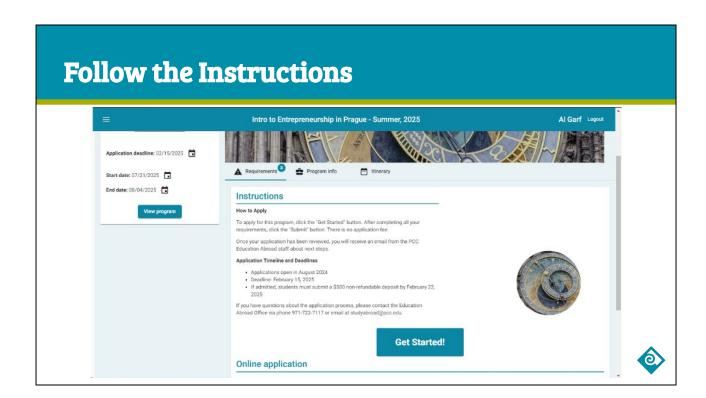
You will be prompted to type in your login credentials on this page. Remember to type the same username and password that you used to set up your account. This is how you will log in each time you access your application. If you can't recall your password, you can reset it by clicking the "Forgot your password" link below the "login" button.



After you successfully log in, you will be prompted to complete your account profile. This information will be included as part of your program application.



Begin by selecting your program term from the drop down menu, then click Continue.

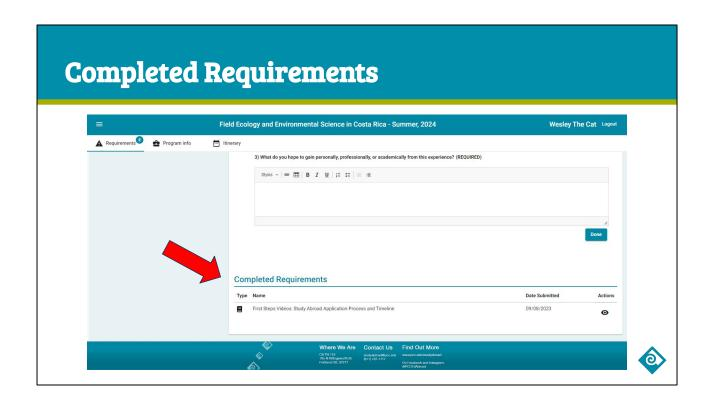


Read through the instructions at the top of the application, then click Get Started to complete each of the requirements.

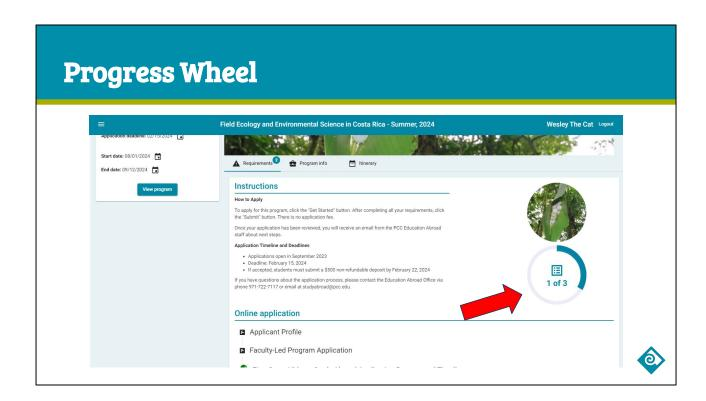
Complete Each Requirement Field Ecology and Environmental Science in Costa Rica - Summer, 2024 Frequencests Program into Program into Pricase answer to equacitors in this section to complete your applicant profile Pricase answer to equacitors in this section to complete your applicant profile as part of your program application. 1) First Hame (Lepul) (RECORRED) 2) Preferred Name 3) Last Name (RECORRED) 4) Are you a convently encoded student at PCC?

Some requirements, like the Applicant Profile, will ask for short answers...

...while others, like the Faculty-Led Program Application, will ask for longer answers. These short essay questions are designed for you to share your background and personal experiences. There are no "right" or "wrong" answers, so please take the time to respond thoughtfully to each question.



As you finish each requirement, it will move to the "Completed Requirements" section at the bottom of the page. If you need to edit your responses or review any information, you can do so here.



Each time you complete a requirement, the progress wheel at the top of the page will update to show you how many items you have completed, and how many remain in your application.

Submit your Application The date 0/12/2024 Program and Program a

When you have completed all the requirements, you will be prompted with a "Submit Your Application" box. Click the button to finalize and submit your application. Remember, there is no fee to apply for a PCC study abroad program. Education Abroad Advisors will review your application and communicate via email with your next steps and additional documentation for the next phase of your process.



If you find yourself at the Education Abroad Portal homepage (https://edabroad.pcc.edu/), you can find the "Login" button in the upper right-hand corner of the screen. Remember to login the same way you started your application.

Questions? Meet with an Ed Abroad Advisor



Anne Frey Education Abroad Manager



Ali Garfinkle Education Abroad Specialist



Adriane Bolliger Education Abroad Specialist



Joshua Andersen Experiential Learning Assistant

Education Abroad Office
Cascade Campus, Terrell Hall, Room 116
971-722-7117
studyabroad@pcc.edu



The Education Abroad Advisors are available to support you during your study abroad experience at PCC. If you have questions, please reach out via email, phone, or in-person.